
# **Financial Presentation**

Qatar Oman Investment Co.

THIRD QUARTER - 2023

### Agenda





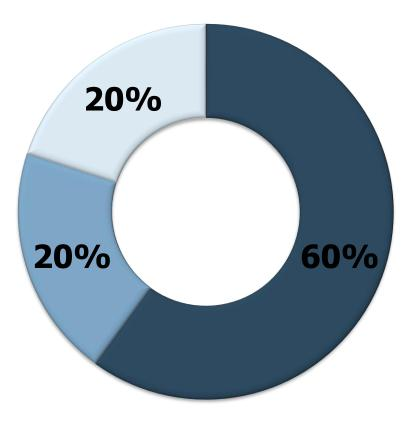


### VISION & MISSION

- Qatar Oman Investment Company (QOIS) aims at investing its funds in all types of investment opportunities available in the State of Qatar and the Sultanate of Oman based on a sound business ground in order to maximize the shareholders' returns and to contribute to the economic, commercial and social development in both countries.
- The Company's core function is to Find investment opportunities in the State of Qatar and the Sultanate of Oman as well as to hold a distinctive position in the market so as to make attractive investment prospects available in association with its partners, governments and investors in both countries..



#### **CAPITAL STRUCTURE**



Public shares 60 %
Government of Qatar 20 %
Government of Oman 20 %

Qatar and Oman Investment Co. was established between the government of Qatar and the government of the Sultanate of Oman in 2006 at 20 % for each of them and the rest (60 %) for public subscription, Until 31/03/2020 two governments maintained their percentage.

The capital is worth QR 315,000,000. Distributed to "315,000,000" ordinary shares, each share valued at 1 Qatari Riyal.



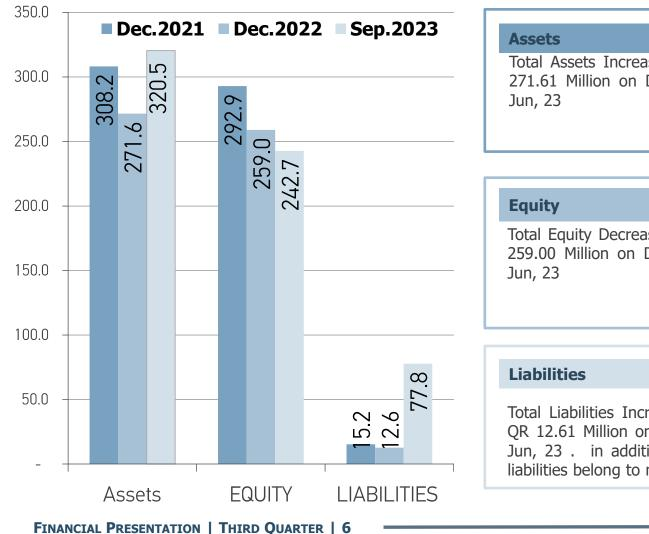
#### FINANCIAL HIGHLIGHT (Sep. 2023)







#### FINANCIAL HIGHLIGHT (Sep. 2023)



Total Assets Increased by % 18.00 from QR 271.61 Million on Dec, 22 to QR 320.50 on Jun, 23

Total Equity Decreased by (% 6.30) from QR 259.00 Million on Dec, 22 to QR 242.69 on Jun, 23

Total Liabilities Increased by % 517.15 from QR 12.61 Million on Dec, 22 to QR 77.81 on Jun, 23 . in addition, the majority of those liabilities belong to margin facilities from CBFS.



#### **INCOME STATEMENT**

	For The Nine Months Ended	
	30, September	30, September
	2023	2022
	Unaudited	Unaudited
	QR.	QR.
Investment and interest income	7,115,962	4,953,731
Rental income from investment property	1,831,250	1,613,500
Share of result of associates	(7,346,970 <mark>)</mark>	0
Net investment and interest income	1,600,242	6,567,231
General and administrative expenses	(3,666,045)	(3,591,450)
Depreciation	(8,603)	(15,358)
Total expenses	(3,674,648)	(3,606,808)
Other income	488,229	174,443
Net profit <u>(loss</u> ) for the period	(1,586,177)	3,134,866
Earnings per share	(0.005)	0.010



#### **BALANCE SHEET**

	30 September 2023 Unaudited	31 December 2022 Audited
ACCETC	QR.	QR.
ASSETS		
Current Assets		
Cash and bank balances	21,850,228	21,701,507
Prepayments and other debit balances	1,748,922	1,075,146
Financial assets at fair value through profit and loss	1,941,038	5,518,057
	25,540,188	28,294,710
Non-Current Assets		
Financial assets at fair value through OCI	181,734,864	115,503,519
Investments in Associates	64,414,169	78,998,853
Investment properties	48,801,000	48,801,000
Property and equipment	9,096	15,000
	294,959,129	243,318,372
Total Assets	320,499,317	271,613,082

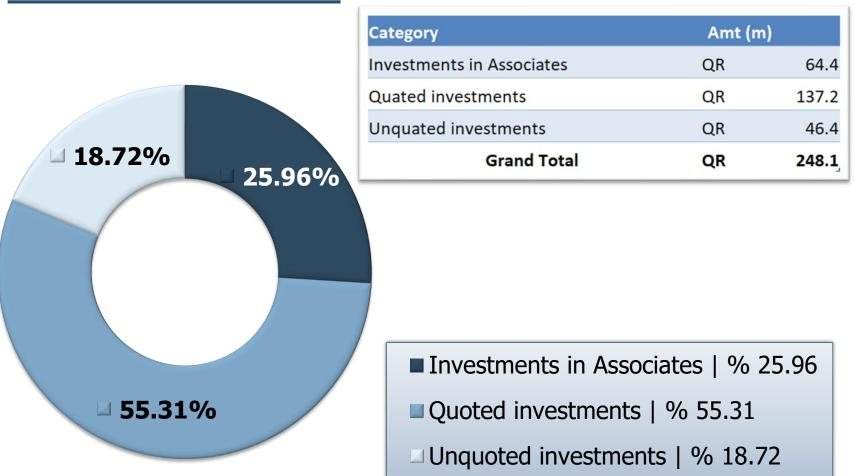


#### BALANCE SHEET <u>Continued</u>...

	30 September 2023 Unaudited	31 December 2022 Audited
	QR.	QR.
LIABILITIES AND SHAREHOLDERS <u>' EQUITY</u> Current Liabilities		
Accruals and other credit balances	75,824,190	10,718,129
Non-Current Liabilities	4 000 750	1 000 100
Employees' end of service benefits	1,989,750	1,890,488
	77,813,940	12,608,617
Total Liabilities		
Shareholders' Equity		
Capital	315,000,000	315,000,000
Legal reserve	22,920,184	22,920,184
Fair value reserve	(93,519,266)	(78,590,861)
Retained earnings	(1,715,541)	(324,858)
Total Shareholders' Equity	242,685,377	259,004,465
Total Liabilities and Shareholders' Equity	320,499,317	271,613,082



#### **INVESTMENTS**

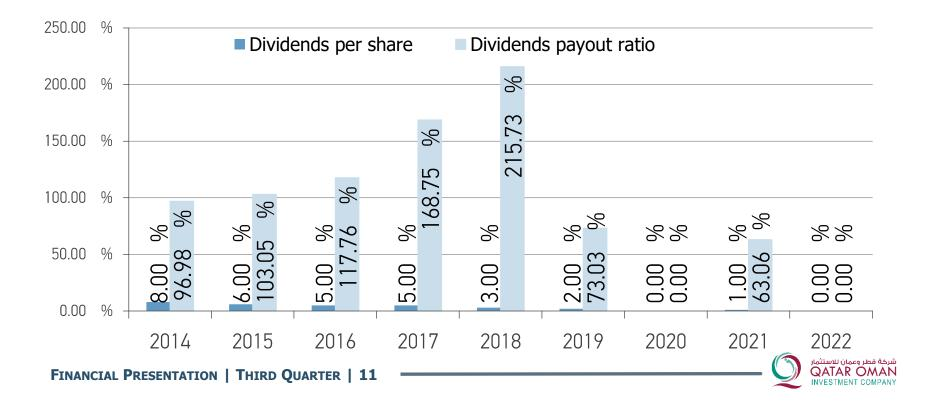




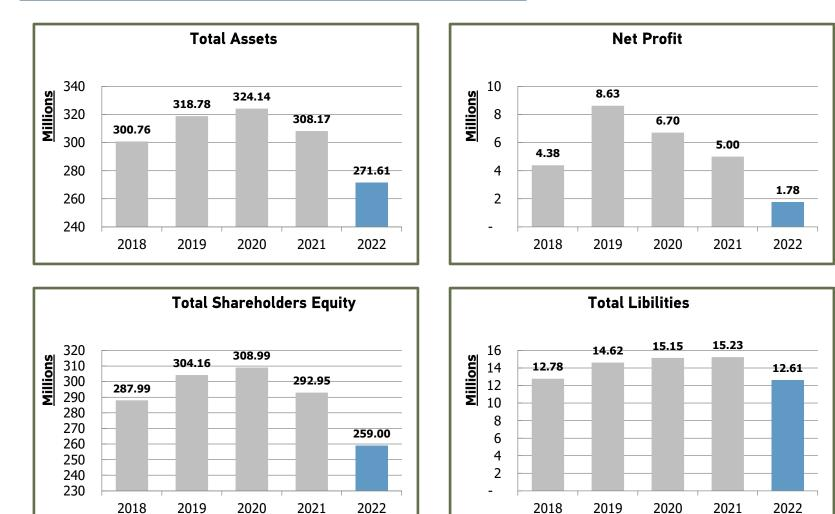
#### **DIVIDEND PROFILE**

The Company held its Annual General Meeting for the FY 2022 on 21 March 2023, during which it approved that no cash dividends (FY 2021 on 5 April 2022 : cash dividend of QR 3.15 million representing QR 0.01 per share).

\* Historically the dividend trend has been as follows:



#### **FIVE YEARS FIGURES**





#### **BOARD OF DIRECTORS**





**AL-THANI** 

Chairman

**Vice Chairman** 

**Board member Investment Committee Remuneration Committee** 

**Board member Investment Committee** Remuneration Committee







#### Continued ...









ABDULRAZAQ BIN MOHAMED AL-SIDDIQI ABDULLA BIN ALI AL-ABDULLA

ABDULRAHMAN BIN ABDULLA AL-ANSARI AHMAD BIN A.KHALIQ AL-GHAMDI

**Board member** Audit Committee Investment Committee Board member Audit Committee **Board member** Investment Committee Remuneration Committee

**Board member** Audit Committee Investment Committee



## THANK YOU

- Ahmed Wahba 🔺
- 0974 44914 886
- A.esam@Qatar-oamn.com
  - www.qatar-oamn.com 📎



FINANCIAL PRESENTATION | THIRD QUARTER | 15