
Financial Presentation

Qatar Oman Investment Co.

FOURTH QUARTER - 2022

Agenda





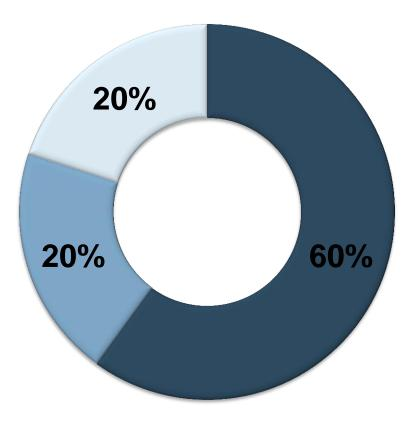


VISION & MISSION

- Qatar Oman Investment Company (QOIS) aims at investing its funds in all types of investment opportunities available in the State of Qatar and the Sultanate of Oman based on a sound business ground in order to maximize the shareholders' returns and to contribute to the economic, commercial and social development in both countries.
- The Company's core function is to Find investment opportunities in the State of Qatar and the Sultanate of Oman as well as to hold a distinctive position in the market so as to make attractive investment prospects available in association with its partners, governments and investors in both countries..



CAPITAL STRUCTURE



Public shares 60 %

Government of Qatar 20 %

Government of Oman 20 %

Qatar and Oman Investment Co. was established between the government of Qatar and the government of the Sultanate of Oman in 2006 at 20 % for each of them and the rest (60 %) for public subscription, Until 31/03/2020 two governments maintained their percentage.

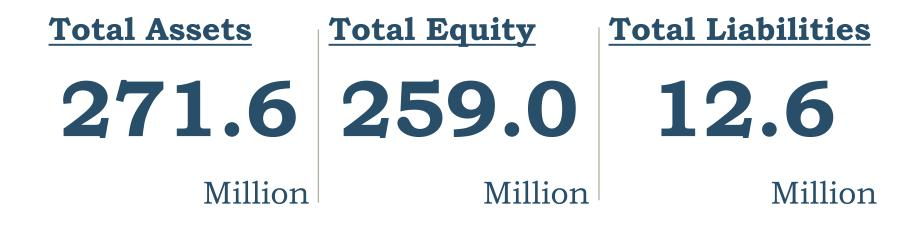
The capital is worth QR 315,000,000. Distributed to "315,000,000" ordinary shares, each share valued at 1 Qatari Riyal.



FINANCIAL HIGHLIGHT (Dec. 2022)

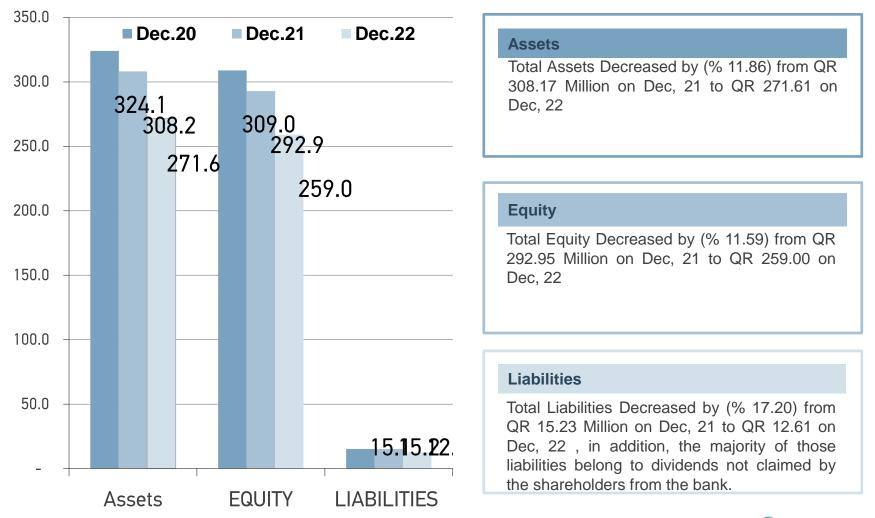
Net Profit **1**, **77** Million







FINANCIAL HIGHLIGHT (Dec. 2022)





INCOME STATEMENT

	Year ended D	ecember 31,
	2022	2021
Note	QR.	QR.
15	4,183,736	8,892,068
5	2,223,000	1,824,000
5	(3,044)	(256,350)
	6,403,692	10,459,718
16	(5,201,631)	(5,320,642)
	(23,650)	(14,009)
	(5,225,281)	(5,334,651)
	597,496	270,457
11	í	(400,000)
	1,775,907	4,995,524
17	0.006	0.016
	15 5 5 16	2022 Note QR. 15 4,183,736 5 2,223,000 5 (3,044) 6,403,692 16 (5,201,631) (23,650) (5,225,281) 11 1,775,907



BALANCE SHEET

		Decemb	December 31,	
		2022	2021	
ASSETS	Note	QR.	QR.	
Non-current assets				
Property and equipment		15,000	22,902	
Investment property	5	48,801,000	48,804,044	
Investments in associates	6	78,998,853	83,776,557	
Financial assets at fair value through -				
other comprehensive income	7 (a)	115,503,519	120,128,611	
Total non-current assets	-	243,318,372	252,732,114	
Currents assets				
Financial assets at fair value through profit or loss	7 (b)	5,518,058	29,354,954	
Other debit balances	8	1,075,147	497,297	
Cash and bank balances	9	21,701,505	25,590,614	
Total currents assets		28,294,710	55,442,865	
TOTAL ASSETS		271,613,082	308,174,979	

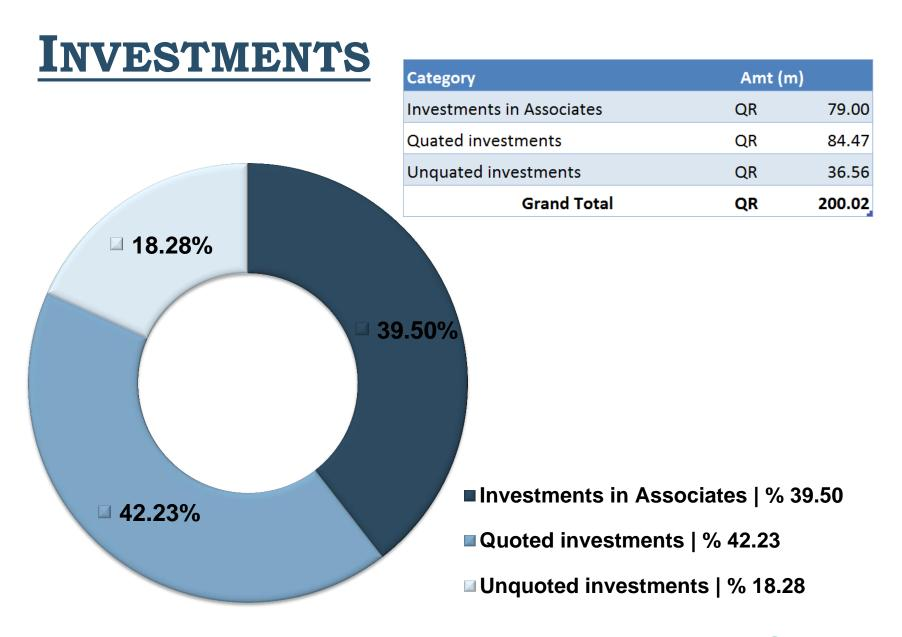


BALANCE SHEET Continued

	Continue	<u>d</u> Decem	December 31,	
		2022	2021	
	Note	QR.	QR.	
LIABILITIES AND EQUITY				
Liabilities				
Non-current liabilities				
Provision for employees' end of service benefits	10	1,890,488	1,755,485	
Total non-current liabilities		1,890,488	1,755,485	
Current liabilities				
Trade and other payables	11	10,718,129	13,471,717	
Total current liabilities		10,718,129	13,471,717	
Total liabilities		12,608,617	15,227,202	
Equity				
Share capital	12	315,000,000	315,000,000	
Legal reserve	13	22,920,184	22,742,593	
Fair value reserve	7 (C)	(78,590,860)	(50,557,561)	
(Accumulated losses)/ Retained earnings		(324,859)	5,762,745	
Net equity		259,004,465	292,947,777	
TOTAL LIABILITIES AND EQUITY		271,613,082	308,174,979	





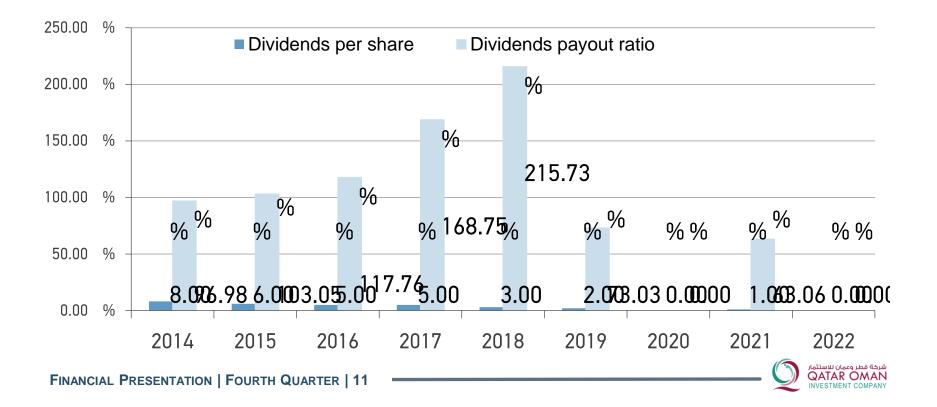




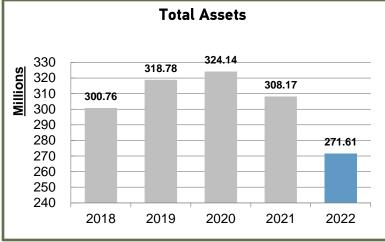
DIVIDEND PROFILE

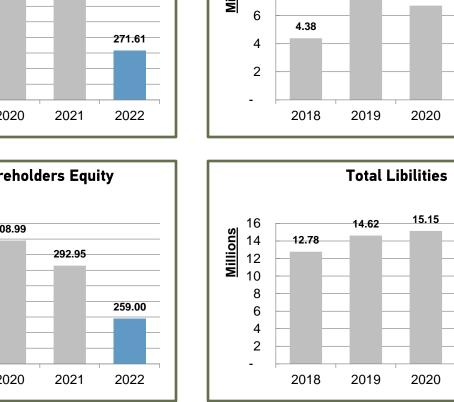
The Company held its Annual General Meeting on 05 April 2022, during which it approved a 1 % cash dividend amounting to QR 3.15 million representing QR 0.01 per share (07 April 2021 : No cash dividend).

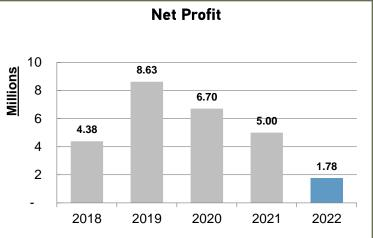
* Historically the dividend trend has been as follows:

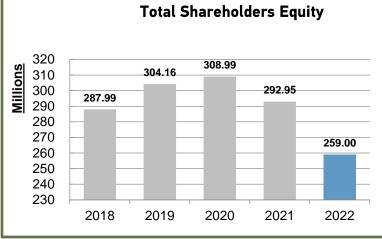


FIVE YEARS FIGURES











2022

12.61

15.23

2021

BOARD OF DIRECTORS





Chairman

Vice Chairman

Board member

Board member







Continued ...









ABDULRAZAQ BIN MOHAMED AL-SIDDIQI ABDULLA BIN ALI AL-ABDULLA ABDULRAHMAN BIN ABDULLA AL-ANSARI AHMAD BIN A.KHALIQ AL-GHAMDI

Board member

Board member

Board member

Board member



THANK YOU

- Ahmed Wahba 🔺
- 0974 44914 886
- A.esam@Qatar-oamn.com
 - www.qatar-oamn.com

